This article was downloaded by:


On: 23 January 2011

Access details: Access Details: Free Access

Publisher Taylor & Francis

Informa Ltd Registered in England and Wales Registered Number: 1072954 Registered office: Mortimer House, 37-

41 Mortimer Street, London W1T 3JH, UK



Journal of Liquid Chromatography & Related Technologies

Publication details, including instructions for authors and subscription information: http://www.informaworld.com/smpp/title~content=t713597273

Subject Index to Volume 26

Online publication date: 12 February 2003

To cite this Article (2003) 'Subject Index to Volume 26', Journal of Liquid Chromatography & Related Technologies, 26: 20, 3545 - 3581

To link to this Article: DOI: 10.1081/JLC-120028188 URL: http://dx.doi.org/10.1081/JLC-120028188

PLEASE SCROLL DOWN FOR ARTICLE

Full terms and conditions of use: http://www.informaworld.com/terms-and-conditions-of-access.pdf

This article may be used for research, teaching and private study purposes. Any substantial or systematic reproduction, re-distribution, re-selling, loan or sub-licensing, systematic supply or distribution in any form to anyone is expressly forbidden.

The publisher does not give any warranty express or implied or make any representation that the contents will be complete or accurate or up to date. The accuracy of any instructions, formulae and drug doses should be independently verified with primary sources. The publisher shall not be liable for any loss, actions, claims, proceedings, demand or costs or damages whatsoever or howsoever caused arising directly or indirectly in connection with or arising out of the use of this material.

Subject Index to Volume 26

Α

Abscisic acid enantiomers, chiral separation by capillary electrophoresis with cyclodextrin additives, 1709–1717

Accelerated solvent extraction (ASE) conditions, optimization for the HPLC determination of rutin and isoquercitrin in *Sambucus* nigra L., 2381–2397

Acetaminophen

determination in porcine microsomal samples, 925–935

HPLC determination of dextropropoxyphene related substances in combination with in tablet and capsule formulations, 1977–1990

HPTLC with densitometry for assay in multicomponent extra strength analgesic tablets, 3453–3462

Achyranthes bidentata, CCC with an aqueous two-phase system

using a cross-axis coil planet centrifuge for purification of polysaccharides from, 1895–1903

Acrylamide, determination in fried foods by HPLC-electrospray mass spectrometry with SEC, 1877–1884

Active pharmaceutical ingredient, high-low chromatography for quantitation of propyl gallate in, 1743–1753

Acylglycerols, identification and quantification in castor oil by HPLC with ELSD, 773–780

Adamantyl modified silica, via olefin hydrosilation on a hydride intermediate, 1169–1195

S-Adenosyl-L-methionine, determination in dietary supplement preparations by capillary electrophoresis, 2481–2490

Adsorption separation, for the extracts from *Ginkgo biloba* leaves using intermediate polarity resins, 2941–2960

3545

DOI: 10.1081/JLC-120028188 Copyright © 2003 by Marcel Dekker, Inc.

1082-6076 (Print); 1520-572X (Online) www.dekker.com

- Alkylamide phase, application to the separation of inorganic anions by RP-HPLC, 1197–1206
- Aluminum, extraction with toluene and HPLC determination in the form of an 8-hydroxyquinoline derivative, 273–283
- Amaryllidaceae plants, HPLC determination of galanthamine in, 3217–3233
- Amines, cresyl violet for indirect fluorescence in capillary electrophoresis, 3387–3400
- Amino acids
 - free pool, TLC analysis in cercariae, rediae, encysted metacercariae, and excysted metacercarie of *Echinostoma caproni*, 2697–2702
 - phenyl isothiocyanated, HPLC enantiomeric resolution on teicoplanin-bonded phase using an acetonitrile-based mobile phase, 3475–3495
 - underivatized, capillary zone
 electrophoresis techniques
 combined with indirect
 UV, direct UV, and mass
 spectrometric detection for
 determination in infusion
 solutions, 2783–2795
- β-Amino acids, effect of the tethering groups of chiral stationary phases based on (+)-(18-crown-6)-2,3,11,12-tetracarboxylic acid on the liquid chromatographic resolution of, 1083–1094

Amino stationary phase, for study of the vancomycin dimer-

- ization dependence on solute enantioselectivity, 1027–1039
- trans-2-Aminocyclohexanol, enantiomeric separation on a crown ether stationary phase using ELSD, 425–442
- Amiodarone hydrochloride, RP-HPLC estimation of, 1315–1326
- Amoxicillin, simultaneous determination with sulbactam pivoxil in a combination formulation, 1927–1936
- Anilines, positional isomeric monoand di-substituted, RP-HPLC separation and determination on an *R*,*S*-hydroxypropyl ether β-cyclodextrin column, 1–15
- Anions, new electrolyte composition for determination by capillary electrophoresis with indirect UV detection, 709–722
- Antibiotics, ionophore, HPTLC detection in feeds and animal tissues, 147–156
- Apple catechin oligomers, separation by CCC, 1609–1621
- Aristolochic acid and aristolactam analogues, RP-HPLC resolution and quantitative determination in traditional Chinese medicine, 3057–3067
- Aromatic amine isomers, ion-pair RP-HPLC determination of, 85–98
- Aromatic diamidines, optimized analysis by HPLC, 3511–3525
- ASE. See Accelerated solvent extraction



Aspirin

coupled flow injection–capillary electrophoresis system for kinetic study of hydrolysis in aqueous solution, 1695–1707

HPLC determination of dextropropoxyphene related substances in combination with in tablet and capsule formulations, 1977–1990

Aspirin–butalbital, analysis in serum using a monolithic C₁₈ column, 2567–2579

Association constants, chromatographic determination between psoralen derivatives and modified β -cyclodextrin, 871-882

Atrazine, HPLC analysis in freshwater bivalves, 1885–1894

В

Balsamic vinegar, HPLC determination of organic acids in, 2177–2187

Barbiturates, TLC determination of lipophilicity of, 3277–3287

Barium (II), HPCPC separation with organophosphorus compounds, 629–640

Basic compounds, mixed mode of hydrophilic and ionic interaction pressurized capillary electrochromatography separation of, 2119–2131 Benzoyl chloride derivatization, determination of propylene glycol by HPLC with, 3413–3431

Benzoylecgonine, HPLC determination in human hair, 2003–2012

Benzoylphenylurea insecticides, correction of the matrix effect in determination in vegetables, 297–316

Betamethasone, HPTLC determination in tablets, 2709–2717

Bile acids

separation by TLC, 1095–1108 TLC determination of lipophilicity for, 2741–2750

Bile salts, RP-HPLC estimation in complex tanning brines, 1041–1050

Biomimetic synthesis, HPLC with UV detection for quantitative analysis of kielcorins in, 29–41

1-1'-Bi-2-naphthol enantiomers, continuous separation by an eight-column simulated moving bed system, 1853–1875

Biopolymer retention process, thermodynamics in reversedphase liquid chromatography, 3199–3215

Biotin, determination in pharmaceutical preparations by HPLC and/or MEKC, 195–205

Bivalves, HPLC analysis of atrazines in, 1885–1894

Bronopol, as an ingredient of a new test mixture for evaluation of HPLC columns, 737–750



Bucillamine, HPLC analysis by derivatization with *N*-(1-pyrenyl)maleimide in human blood, 3265–3275

C

Caffeine

HPLC determination of dextropropoxyphene related substances in combination with in tablet and capsule formulations, 1977–1990

HPTLC with densitometry for assay in multicomponent extra strength analgesic tablets, 3453–3462

Calcium (II), HPCPC separation with organophosphorus compounds, 629–640

Candesartan cilexetil, simultaneous analysis with hydrochlorothiazide in human plasma and dosage forms using HPLC with a photodiode array detector, 2581–2591

Capillary electrochromatography mixed mode hydrophilic and ionic interaction pressurized, for separation of basic compounds, 2119–2131

ultrashort open-tubular capillary column with modified silica-gel thin layer for, 697–707

Capillary electrophoresis
for analysis of pharmacologically
active xanthone
compounds from Swertia
przewalskii pissjauk
extract, 1219–1229

for chiral separation of fluoxetine and its analogs with charged cyclodextrins, 2351–2367

co-electroosmotic flow, influence of organic modifiers on the separation of carboxylic acids using, 455–468

comparison with HPLC for the separation of xanthones, 993–1003

coupled with flow injection for kinetic study of aspirin hydrolysis in aqueous solution, 1695–1707

cresyl violet for indirect fluorescence of amines in, 3387–3400

with cyclodextrin additives, for chiral separation of enantiomers of abscisic acid, 1709–1717

for determination of S-adenosyl-L-methionine in dietary supplement preparations, 2481–2490

evaluation of cyclodextrins as chiral selectors in the separation of monoterpenes by, 505–516

with indirect UV detection, new electrolyte composition for determination of anions by, 709–722

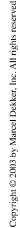
of polyamines with universal indirect chemiluminescence detection using cobalt (II) as a probe ion, 355–367

for quantitative analysis of biological and chemical



- insecticide mixture (erratum), 1161
- for separation and quantitation of ractopamine stereoisomers using cyclodextrins as chiral additives, 1677–1693
- for simultaneous determination of methylxanthines in human plasma, 1913–1925
- for studies of molecular association of glutenins and maltodextrin, 2465–2479
- See also Chiral capillary electrophoresis; Highperformance capillary electrophoresis
- Capillary liquid chromatography, evaluation of cyclodextrins as chiral selectors in the separation of monoterpenes by, 505–516
- Capillary zone electrophoresis techniques, combined with indirect UV, direct UV, and mass spectrometric detection for determination of underivatized amino acids and vitamin B₆ in infusion solutions, 2783–2795
- Carbamazepine, LC-MS/MS determination in human serum, 1937–1957
- Carboxylic acids, influence of organic modifiers on separation using co-electroosmotic flow capillary electrophoresis, 455–468
- Carotenoid colorings, TLC simultaneous analysis in foods, 819–832

- Caseinomacropeptide, determination by an RP-HPLC method and monitoring of the addition of rennet whey to powdered milk, 99–107
- Castor oil, HPLC with ELSD for identification and quantification of molecular species of acylglycerols in, 773–780
- Catechin oligomers, apple, separation by CCC, 1609–1621
- Catecholamine, quantification by RP-HPLC with CoulArray multi-electrode chemical detector system, 3433–3451
- Cation exchange packings, strong, based on monodisperse poly(glycidyl methacrylate-co-ethylenedimethacrylate) particles, 963–976
- CCC. See Countercurrent chromatography
- Cefaclor, HPLC determination in human plasma, 3315–3323
- Cellulose *tris*-(3,5-dimethylphenyl-carbamate) chiral stationary phase, for HPLC enantioseparation of chiral tetrahedral heterometal clusters, 2505–2516
- Cellulose *tris*(phenylcarbamate) (Chiralcel® OC) stationary phase, for preparative chiral chromatography of transstilbene oxide, 3235–3248
- Cephalosporins, zwitterionic, effect of ion pairing agents in the retention profile of, 937–952
- Ceramide III, quantitative analysis in *Saccharomyces cerevisiae* by normal phase HPLC, 617–627





- Chiral additives, capillary electrophoretic separation and quantitation of ractopamine stereoisomers using cyclodextrins as, 1677–1693
- Chiral analysis, of *R* and *S*-1phenyl-1-butanol in biphasic *Saccharomyces cerevisiae* mediated culture, 3249–3264
- Chiral capillary electrophoresis, for determination of 2',3'-dideoxy-5-fluoro-3'-thiacytidine in rat plasma, 3037–3044
- Chiral HPLC, for resolution of the Wieland–Miescher ketone and derivatives, 409–424
- Chiral liquid chromatography, for direct separation and quantitative determination of flurbiprofen enantiomers in pharmaceuticals, 517–527
- Chiral resolution system, for development of preparative chiral separations, 529–543
- Chiral tetrahedral heterometal clusters, HPLC enantioseparation on a cellulose *tris*-(3,5-dimethylphenylcarbamate) chiral stationary phase, 2505–2516
- Chiralcel[®] OC. See Cellulose tris(phenylcarbamate)
- Chloramphenicol, analysis and stability of residues in food samples during storage, 2535–2549
- Chlorinated species, trace, enrichment in a complex matrix of fatty acids using HPLC in conjunction with gas

- chromatography–halogen specific detection, 1809–1826
- 4-Chloro-3,5-dinitrobenzoic acid amides of α , β -aminoalcohols and α -arylethylamines, enantiomer separation and molecular recognition with chiral stationary phases on, 63–83
- Chlorophyll degradation products, HPLC-UV-APCI-MS separation and characterization in silkworm, 3183–3197
- Chromatographic models, as tools for scale-up of isolation of natural products by semipreparative HPLC, 177–193
- Chromatography theory (book review), 2023–2024
- Chromium (III), silica gel phases—immobilized-8hydroxyquinoline for separation and preconcentration from water samples, 3045–3056
- Cleavage position, HPSEC determination for a protein in enzymatic hydrolysis, 1787–1796
- Cobalt (II), as a probe ion for capillary electrophoresis with universal indirect chemiluminescence of polyamines, 355–367
- Cocaine, HPLC determination in human hair, 2003–2012
- Cocoa powder, HPLC determination of ochratoxin A in, 585–598
- Collagen and collagen-like proteins, roles within the proteome, 2225–2254



- Colloidal particles, high-speed analysis by micro-channel thermal field-flow fractionation, 849–869
- Column switching, for analysis of R- and S-1-phenyl-1-butanol in biphasic Saccharomyces cerevisiae mediated culture, 3249–3264

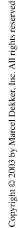
Columns

- based on polysaccharide, effects on enantioselectivity by use for multimodal elution, 2083–2101
- HPLC, bronopol as an ingredient of a new test mixture for evaluation of, 737–750
- R,S-hydroxypropyl ether β -cyclodextrin, for RP-HPLC separation and determination of positional isomeric mono- and di-substituted anilines and phenols, 1–15
- monolithic C_{18} , for analysis of aspirin-butalbital in serum, 2567-2579
- monolithic silica HPLC, for determination of sildenafil citrate in pharmaceutical preparations, 2897–2908
- porous graphitic carbon, for HPLC determination of haloperidol and its degradation products in pharmaceuticals, 261–271
- rotating coiled, retention of solids in, 1649–1657
- Sephadex LH-20, chromatographic separation of phenolic compounds from

- rapeseed with ethanol as the mobile phase, 2157–2165
- series coupled ion exclusion, for HPLC determination of low molecular weight organic acids in honey, 1231–1253
- silica-based and polymer-based ion exchange, retention of glucosinolates and inorganic ions on, 751–761
- ultrashort open-tubular capillary, with modified silica-gel thin layer for capillary electrochromatography, 697–707
- Computational chemical simulation, of chromatographic retention of phenolic compounds, 2031–2039

Corn protein zein

- TLC study of the binding of nonionic surfactants to, 2751–2761
- TLC study of the effects of pH and salts on binding of ring-substituted phenol derivatives to, 2303–2313
- Corrinoid compounds, TLC analysis in fish sauce, 2703–2707
- CoulArray multi-electrode chemical detector system, catecholamine quantification by RP-HPLC with, 3433–3451
- Coumarin based fluorogenic derivatization reagent, for labelling free carboxyl groups, 385–400





- Countercurrent chromatography (CCC)
 - with an aqueous two-phase system using a cross-axis coil planet centrifuge for purification of polysaccharides from *Achyranthes bidentata*, 1895–1903
 - characterization of new phase systems in, 1551–1564
 - effect of operating conditions and phase system properties on scale-up on resolution in, 1475–1491
 - ICP-MS determination of plutonium in soil after preseparation by, 1593–1607
 - modelling using an eluting countercurrent distribution model, 1449–1474
 - a new class of solvents for, 1493–1508
 - organic phase retention in, 1537–1550
 - for preparation of national certified reference materials of active compounds from natural products, 1565–1577
 - property calculation and prediction for selecting solvent systems in, 1397–1415
 - selection of aqueous two-phase solvent systems in, 1509–1520
 - for separation of apple catechin oligomers, 1609–1621
 - for separation and identification of flavonoids in an extract

- from the seeds of *Oroxy-lum indicum*, 1623–1636
- for the separation of lutein from a crude extract of marigold flower petals, 1659–1669
- for separation of soybean isoflavones by different types of coil planet centrifuges with two-phase solvent systems, 3497–3509
- slow rotary
 - large convoluted tubing for scale-up of, 1991–2002 parameter study, 1827–1838
- small coil-volume instrument for direct interfacing with mass spectrometry, 1345–1354
- stationary phase retention in, 1373–1396
- UNIFAC estimation of separation factor for analogues in, 1431–1447
- See also High-speed countercurrent chromatography; Toroidal-coil countercurrent chromatography
- Creatinine, simultaneous measurement with purine derivatives in ruminant's urine using ion-pair HPLC, 2961–2968
- Cresyl violet, for indirect fluorescence of amines in capillary electrophoresis, 3387–3400
- Crude oil spills, comparison of modern extraction techniques for analysis of soil contaminated with, 247–259
- Curcuminoids, validation of liquid chromatography/ electrospray-mass spectro-



β-Cyclodextrin, modified, determination of association constants with psoralen derivatives, 871–882

Cyclodextrins


- as additives for chiral separation of abscisic acid by capillary electrophoresis, 1709–1717
- charged, for chiral separation of fluoxetine and its analogs by capillary electrophoresis, 2351–2367
- as chiral additives for capillary electrophoretic separation and quantitation of ractopamine stereoisomers, 1677–1693
- as chiral selectors in the separation of monoterpenes by capillary liquid chromatography and capillary electrophoresis, 505–516
- Cyclohexanediol fatty acid diesters, as model compounds for mechanistic studies in silver ion HPLC, 1905–1912

D

- Dammarane-saponins, separation from notoginseng by HSCCC coupled with ELSD, 1579–1591
- Deflazacort, RP-HPLC drug dissolution studies and determination in pharmaceutical formulations and human serum, 2141–2156

Densitometry

- assay of caffeine and acetaminophen in multicomponent extra strength analgesic tablets by HPTLC with, 3453–3462
- determination of mometasone furoate in topical preparations by TLC with, 109–117
- Dextro-propoxyphene related substances, HPLC determination in combination with aspirin, acetaminophen, and caffeine in tablet and capsule formulations, 1977–1990
- Diamide-type chiral stationary phase, for chiral resolution by normal and reversed-phase HPLC, 2103–2117
- Diazinon, HPLC determination in environmental water and soil samples, 483–497
- 2',3'-Dideoxy-5-fluoro-3'-thiacytidine, chiral capillary electrophoretic determination in rat plasma, 3037–3044
- Dietary supplement preparations, capillary electrophoresis determination of S-adenosyl-L-methionine in, 2481–2490
- Di-(2-ethylhexyl) phosphoric acid zirconium salt, HPLC/mass spectrometry determination of radiolysis products in, 2593–2604
- Di-(2-ethylhexyl)phthalate metabolites, high throughput analysis in urine for exposure assessment, 2167–2176





- Digitalis ambigua × Digitalis
 lanata leaves, HPLC
 quantitative determination of
 lanatosides in, 2013–2021
 Dimethoate, SPE for determination
- Dimethoate, SPE for determination in environmental water and soil samples by MEKC, 545–557
- Diode array detection, study of stability of solutions containing hydromorphone, ketorolac, haloperidol, midazolam, famotidine, metoclopramide, dimenhydrinate, and scopolamine by HPLC with, 2909–2929
- N-(Dithiocarboxy)sarcosine, determination of mercury(II) ion by solvent extraction with, 2797–2808
- DNA, removal from a protein solution with cross-linked poly(ethyleneimine) spherical particles, 231–246
- DNA stretching, slalom chromatography of viscosity-temperature dependence on, 883–893
- Drug control analysis, optimization of an RP-HPLC method for, 3401–3412
- Dual parallel liquid chromatography/dual mass spectrometry, of bovine brain total lipid extract, 3147–3181

E

Copyright © 2003 by Marcel Dekker, Inc. All rights reserved.

Echinostoma caproni, TLC analysis of the free pool amino acids in cercariae, rediae, encysted metacercariae, and excysted metacercarie of, 2697–2702

- Electrochemical detection, determination of scutellarin in *Scutellaria barbata* extract by liquid chromatography with, 2133–2140
- Electrospray ionization mass spectrometry (ESI-MS)/ photodiode array detection, analysis of stibonic acids by ion exchange chromatography with, 2041–2051
- Electrospray mass spectrometric detection
 - for analysis of safflower yellow in food, 1207–1217
 - HPLC with SEC for determination of acrylamide in fried foods, 1877–1884
- ELSD. *See* Evaporative light scattering detection
- Eluting countercurrent distribution model, for modelling CCC, 1449–1474
- Empirical peak shape equations, for separate determination of rate constants in a chromatographic column and eluent, 285–296
- Enalaprilat, HPLC determination in human plasma, 987–991
- Enantioselectivity, of solute, use of an amino stationary phase for study of vancomycin dimerization dependence on, 1027–1039

Enantioseparation

- of derivatives of phenylcarbamic acid using π -complex stationary phase in HPLC, 2331–2350
- of organophosphonate derivatives on amylose



Endosulfan and its major metabolites, RP-HPLC analysis of, 1069–1082

Environmental analysis (book review), 833–834

Enzymatic hydrolysis, HPSEC determination of the cleavage position of a protein in, 1787–1796

ESI-MS. See Electrospray ionization mass spectrometry

Etoricoxib, HPLC for impurity and quantitative analysis of, 2551–2566

Evaporative light scattering detection (ELSD)

coupled with HSCCC for separation of dammaranesaponins from notoginseng, 1579–1591

for determination of piperazine in pharmaceutical drug substances, 3093–3104

for enantiomeric separation of trans-2-aminocyclohexanol on a crown ether stationary phase, 425–442

identification and quantification of molecular species of acylglycerols in castor oil by HPLC with, 773–780

inorganic anion analysis by ion exchange chromatography with, 3117–3128

Experimental design, for evaluation of HPLC assay robustness, 2975–2985

Experimental parameters, effect on the HPLC separation of peptides and proteins, 2255–2283

Exposure assessment, of di-(2-ethylhexyl)phthalate metabolites in urine by high throughput analysis, 2167–2176

F

Famotidine, HPTLC determination in acid reduction tablets and videodensitometry of fluorescence quenched zones, 2719–2727

Fat soluble vitamins, determination by RP-HPLC with UV detection, 641–663

Fatty acids

complex matrix, HPLC combined with gas chromatography—halogen specific detection for enrichment of trace chlorinated species in, 1809–1826

TLC investigation of a homologous series of, 2663–2671

Fenitrothion, HPLC determination in environmental water and soil samples, 483–497

Ficus leaves, medium pressure solid–liquid extraction compared with rotation planar extraction of, 3289–3305

Field-flow fractionation, frit inlet asymmetrical flow, effect of inlet frit lengths on the hydrodynamic relaxation efficiency in, 2369–2379 Copyright $\ensuremath{\mathbb{G}}$ 2003 by Marcel Dekker, Inc. All rights reserved



- Fish sauce, TLC analysis of corrinoid compounds in, 2703–2707
- Flavonoids, CCC separation and identification in an extract from the seeds of *Oroxylum indicum*, 1623–1636
- Flow field-flow fractionation and MALLS, for characterization of polymeric wheat proteins, 2771–2781
 - retention behavior of polystyrene latex particles and gold colloids on different channel walls in, 3003–3035
- Flow injection
 - coupled with capillary electrophoresis for kinetic study of aspirin hydrolysis in aqueous solution, 1695–1707
 - using UV detection, for determination of naproxen sodium in pharmaceutical formulations, 401–408
- Flowing eluent wall, for operating segmentation for single and multi-channel OPLC separation, 2611–2627
- Flunarizine dihydrochloride, HPLC determination in tablets, 1059–1067
- Flunixin, determination in meat using liquid chromatography/mass spectrometry, 791–801
- Fluorescence, indirect, of amines in capillary electrophoresis using cresyl violet, 3387–3400
- Fluoride, determination in biological samples, 763–772

- Fluorogenic derivatization reagent, coumarin based, for labelling free carboxyl groups, 385–400
- Fluorogenic reagent, for labelling carboxylic acids in HPLC (erratum), 1327
- Fluoroquinolone derivatives, SPE from a biological matrix for biodetermination by liquid chromatography, 1731–1741
- Fluoroquinolones, TLC separation of, 2673–2685
- Fluoxetine and its analogs, chiral separation with charged cyclodextrins by capillary electrophoresis, 2351–2367
- Flurbiprofen enantiomers, direct separation and quantitative determination in pharmaceuticals, 517–527
- Fly ash, microwave-assisted extraction of polychlorinated biphenyls and polychlorinated dibenzo-p-dioxins from, 803–818
- Fourier transform infrared (FTIR), combined with HPTLC for identification of phthalazine derivatives, 2687–2696
- Free carboxyl groups, coumarin based fluorogenic derivatization reagent for labelling of, 385–400
- FTIR. See Fourier transform infrared
- Fuel spills, comparison of modern extraction techniques for analysis of soil contaminated with, 247–259
- Furosine, determination in honey, 317–326



\mathbf{G}

- Galanthamine, HPLC determination in Amaryllidaceae plants, 3217–3233
- Gas chromatography, controlling the structure of trifluoroacylated hydrazino pharmaceutical intermediate for improved analyses by, 3371–3386
- Gas chromatography-halogen specific detection, combined with HPLC for enrichment of trace chlorinated species in a complex matrix of fatty acids, 1809–1826
- Gel permeation chromatography (GPC), with viscometry for characterization of hyperbranched aliphatic polyesters and their trimethylsilylated derivatives, 207–230
- Ginkgo biloba leaf extracts, adsorption separation using intermediate polarity resins, 2941–2960
- Glipizide and gliclazide, micellar liquid chromatographic simultaneous determination of metformin in its multicomponent dosage forms with, 1117–1133
- Glucosinolates, retention on silica-based and polymer-based ion exchange columns, 751–761
- Glutamate neurotransmitters, HPLC analysis following o-phthaldialdehyde-mercaptoethanol derivatization, 1797–1808

- Glutenins, capillary electrophoresis of molecular association with maltodextrin, 2465–2479
- Glycolipids, separation with TC-CCC, 1135–1147
- Glycyrrhetinic acid, HPCE quantitative determination in compound liquorice tablets, 43–51
- Glycyrrhizic acid, HPCE quantitative determination in compound liquorice tablets, 43–51
- Gold colloids, retention behavior on different channel walls in flow field-flow fractionation, 3003–3035
- GPC. See Gel permeation chromatography
- Gravity field, influence on the interface of two immiscible liquids, 1521–1535
- Guanxin II, HPLC simultaneous separation and determination of bioactive components in, 469–482

H

- Haloperidol and its degradation products, HPLC determination in pharmaceuticals using a porous graphitic carbon column, 261–271
- Herbicides
 - acidic, TC-CCC analysis in water, 1637–1648
 - micro-HPLC with temperature changes investigation of retention behavior of, 3357–3369



- High performance capillary electrophoresis (HPCE), for quantitative determination of glycyrrhizic acid, glycyrrhetinic acid, morphine, and sodium benzoate in compound liquorice tablets, 43–51
- High performance centrifugal partition chromatography (HPCPC)
 - for isolation and purification of kava lactones, 3069–3074
 - for separation of calcium (II), magnesium (II), strontium (II), and barium (II) with organophosphorus compounds, 629–640
- High performance frontal analysis, of protein binding for perillyl alcohol enantiomers, 2861–2871
- High performance hydrophobic interaction chromatography, renaturation with simultaneous purification of recombinant human proinsulin from *E. coli* with, 683–695
- High performance liquid chromatography (HPLC)


- for analysis of aspartate and glutamate neurotransmitters following o-phthaldialdehyde-mercaptoethanol derivatization, 1797–1808
- for analysis of atrazine in freshwater bivalves, 1885–1894
- for analysis of bucillamine by derivatization with *N*-(1-pyrenyl)maleimide in human blood, 3265–3275

- for analysis of propolis extract, 2399–2409
- bronopol as an ingredient of a new test mixture for evaluation of columns for, 737–750
- chiral, for resolution of the Wieland–Miescher ketone and derivatives, 409–424
- comparison with capillary electrophoresis for the separation of xanthones, 993–1003
- in conjunction with gas chromatography-halogen specific detection, for enrichment of trace chlorinated species in a complex matrix of fatty acids, 1809–1826
- controlling the structure of trifluoroacylated hydrazino pharmaceutical intermediate for improved analyses by, 3371–3386
- for determination of acetaminophen and phenacetin in microsomal porcine amples, 925–935
- for determination of aluminum in the form of an 8-hydroxyquinoline derivative, 273–283
- for determination of biotin in pharmaceutical preparations, 195–205
- for determination of cefaclor in human plasma, 3315–3323
- for the determination of cocaine and benzoylecgonine in human hair, 2003–2012
- for determination of dextropropoxyphene related



- substances in combination with aspirin, acetaminophen, and caffeine in tablet and capsule formulations, 1977–1990
- for determination of diazinon and fenitrothion in environmental water and soil samples, 483–497
- for determination of enalaprilat in human plasma, 987–991
- for determination of flunarizine dihydrochloride in tablets, 1059–1067
- for determination of galanthamine in Amaryllidaceae plants, 3217–3233
- for determination of haloperidol and its degradation products in pharmaceuticals using a porous graphitic carbon column, 261–271
- for determination of impurities in 1-(2-thienylethyl)-4imidazoline-2-thione, 573-583
- determination of low molecular weight organic acids in honey, 1231–1253
- for determination of ochratoxin
 - in cocoa powder, 585–598 in wine samples, 119–133
- for determination of organic acids in traditional balsamic vinegar, 2177–2187
- for determination of phenolic acids in *Lamiaceae* family plants, 443–453
- for determination of sulfathiazole in French honeys, 953–961

- with diode array detection, for studying the stability of solutions containing hydromorphone, ketorolac, haloperidol, midazolam, famotidine, metoclopramide, dimenhydrinate, and scopolamine, 2909–2929
- of dissolution of tamsulosin from pharmaceutical dosage forms, 1109–1116
- effect of experimental parameters on separation of peptides and proteins by, 2255–2283
- and electrospray mass spectrometry with SEC for determination of acrylamide in fried foods, 1877–1884
- with ELSD, for identification and quantification of molecular species of acylglycerols in castor oil, 773–780
- for enantiomeric resolution of phenyl isothiocyanated amino acids on teicoplanin-bonded phase using an acetonitrile-based mobile phase, 3475–3495
- for enantioseparation
- of chiral tetrahedral heterometal clusters on a cellulose *tris*-(3,5-dimethylphenylcarbamate) chiral stationary phase, 2505–2516
- of derivatives of phenylcarbamic acid using π -complex stationary phase in, 2331–2350





- [High performance liquid chromatography (HPLC)] of organophosphonate derivatives on amylose *tris*(3,5-dimethylphenylcarbamate) chiral stationary phase, 3075–3084
 - for impurity and quantitative analysis of etoricoxib, 2551–2566
 - ion pair, for simultaneous measurement of creatinine and purine derivatives in ruminant's urine, 2961–2968
 - with mass spectrometry, for determination of radiolysis products in zirconium salt of di-(2-ethylhexyl) phosphoric acid, 2593–2604
 - micro-, for investigation of retention behavior of herbicides, 3357–3369
 - normal phase, for quantitative analysis of ceramide III of *Saccharomyces cerevisiae*, 617–627
 - normal and reversed phase, diamide-type chiral stationary phase for chiral resolution by, 2103–2117
 - on-line detection for analysis of water-soluble vitamins in multivitamin tablets, 1769–1786
 - optimization of ASE conditions for determination of rutin and isoquercitrin in Sambucus nigra L., 2381–2397

- optimized analysis of aromatic diamidines by, 3511–3525
- with a photodiode array detector, for simultaneous analysis of candesartan cilexetil and hydrochlorothiazide in human plasma and dosage forms, 2581–2591
- with photodiode array and mass spectrometry, for differential metabolic profiling of wild type and transgenic tobacco plants constitutively producing salicylic acid, 369–383
- preparation conditions of silica monoliths for, 2881–2986
- for quantitation of phytochelatins in plant tissue extracts, 3463-3473
- for quantitative determination of lanatosides in the hybrid Digitalis ambigua × Digitalis lanata leaves, 2013–2021
- retention time, prediction using multiple linear regression, 2987–3002
- robotic sample preparation and determination of the major component of ivermectin in human plasma by, 895–910
- robustness, evaluation with experimental design, 2975–2985
- semi-preparative, chromatographic models as tools for scale-up of isolation of natural products by, 177–193



- silver ion, cyclohexanediol fatty acid diesters as model compounds for mechanistic studies in, 1905–1912
- for simultaneous determination of piperacillin sodium and sulbactam sodium, 665–676
- for simultaneous separation and determination of bioactive components in traditional Chinese medicinal formula guanxin II, 469–482
- with SPE, for determination of lomefloxacin in seminal plasma, 2053–2063
- with tandem mass spectrometry and benzoyl chloride derivatization, for determination of propylene glycol, 3413–3431
- toxic/harmful solvents-free technique for determination of sulfonamides in meat, 2931–2939
- with UV detection
 - for the determination of venlafaxine and O-desmethylvenlafaxine in human plasma, 1297–1313
 - for quantitative analysis of kielcorins in biomimetic synthesis, 29–41
 - for simultaneous determination of tyrosol and oleuropein in plasma, 599–616
- High performance size exclusion chromatography (HPSEC), for determination of the

- cleavage position of a protein in enzymatic hydrolysis, 1787–1796
- High performance thin-layer chromatography (HPTLC)
 - with densitometry, for assay of caffeine and acetaminophen in multicomponent extra strength analgesic tablets, 3453–3462
 - for detection of ionophore antibiotics in feeds and animal tissues, 147–156
 - for determination of betamethasone in tablets, 2709–2717
 - for determination of famotidine in acid reduction tablets, 2719–2727
 - for determination of rosiglitazone in pharmaceutical formulations, 3307–3314
 - and FTIR, for identification of phthalazine derivatives, 2687–2696
 - for quantification of the sweetener Sucralose, 2729–2739
- High throughput organic synthesis (HTOS) libraries, purification by supercritical fluid chromatography, 333–354
- High-low chromatography, for quantitation of propyl gallate in an active pharmaceutical ingredient, 1743–1753
- High-speed countercurrent chromatography (HSCCC) coupled with ELSD for
 - separation of dammaranesaponins from notoginseng, 1579–1591





- [High-speed countercurrent chromatography (HSCCC)] for preparation of mevinolinic acid from *Monascus purpurces*, 3085–3092 for separation of high purity przewaquinone A, 1267–1274 spiral disk assembly for, 1355–1372
- HIV protease inhibitor, RP-HPLC separation from its piperazine diastereomer, 3343–3355
- Honey determination of furosine in, 317–326
 - French, HPLC determination of sulfathiazole in, 953–961
 - HPLC determination of low molecular weight organic acids in, 1231–1253
- HPCE. See High performance capillary electrophoresis
- HPCPC. See High performance centrifugal partition chromatography
- HPLC. See High performance liquid chromatography
- HPLC-UV-APCI-MS, for separation and characterization of chlorophyll degradation products in silkworm, 3183–3197
- HPLC with a photodiode array detector, 2581–2591
- HPSEC. *See* High performance size exclusion chromatography
- HPTLC. See High performance thin-layer chromatography
- HSCCC. See High-speed countercurrent chromatography

- HTOS. *See* High throughput organic synthesis
- Hydrochlorothiazide, simultaneous analysis with candesartan cilexetil in human plasma and dosage forms using HPLC with a photodiode array detector, 2581–2591
- Hydrocortisone and associated compounds, MEKC determination in pharmaceutical preparations, 1011–1025
- Hydrodynamic relaxation efficiency, in frit inlet asymmetrical flow field-flow fractionation, effect of inlet frit lengths on, 2369–2379
- Hydrophilic interaction chromatography, for determination of piperazine in pharmaceutical drug substances, 3093–3104
- R,S-Hydroxypropyl ether β-cyclodextrin column, for RP-HPLC separation and determination of positional isomeric mono- and di-substituted anilines and phenols, 1–15
- 8-Hydroxyquinoline, immobilized on silica gel phase for separation and pre-concentration of chromium (III) from water samples, 3045–3056
- 8-Hydroxyquinoline derivative, HPLC determination of aluminum as, 273–283
- Hyperbranched aliphatic polyesters, and their trimethylsilylated derivatives, characterization by GPC-viscometry, 207–230
- Hyperici herba, supercritical fluid extraction of quercetin and rutin from, 2517–2533

- ICP-MS. See Inductively coupled plasma mass spectrometry
- Immiscible liquids, influence of gravity field on the interface of, 1521-1535
- Inductively coupled plasma mass spectrometry (ICP-MS), for determination of plutonium in soil after CCC preseparation, 1593-1607
- Inlet frit lengths, effect on the hydrodynamic relaxation efficiency in frit inlet asymmetrical flow field-flow fractionation, 2369-2379
- Inorganic anions, application of alkylamide phase to the separation by RP-HPLC, 1197-1206
- Inorganic ions, retention on silicabased and polymer-based ion exchange columns, 751-761
- Intermediate polarity resins, for adsorption separation for the extracts from Ginkgo biloba leaves, 2941-2960
- Intermolecular interaction, thermodynamic approaches in liquid chromatography, 2809-2838
- International Conference on Countercurrent Chromatography, trends in research and applications, 1335-1344
- Ion exchange chromatography with ELSD, for inorganic anion analysis, 3117-3128
 - with ESI-MS/photodiode array detection for analysis of stibonic acids, 2041-2051

- Ion exchange columns, silica based and polymer based, comparative study of retention of glucosinolates and inorganic ions on, 751-761
- Ion pairing agents, effect in the retention profile of zwitterionic cephalosporins, 937-952
- Ion-exclusion columns, series coupled, for HPLC determination of low molecular weight organic acids in honey, 1231-1253
- Ionic liquids, room temperature, for a new class of solvents for CCC, 1493-1508
- Ionophore antibiotics, HPTLC detection in feeds and animal tissues, 147-156
- Ion-pair HPLC, for simultaneous measurement of creatinine and purine derivatives in ruminant's urine, 2961-2968
- Ion-pair RP-HPLC, for determination of aromatic amine isomers, 85-98
- Isoflavones, soybean, CCC separation by different types of coil planet centrifuges with twophase solvent systems, 3497-3509
- Isoquercitrin, optimization of ASE conditions for HPLC determination in Sambucus nigra L., 2381-2397
- Isoquinoline alkaloids, optimized separation in Thalictrum herbal medicine with microemulsion electrokinetic chromatography, 1719-1730



Ivermectin, robotic sample preparation for HPLC determination of the major component in human plasma, 895–910

J

J-type centrifuge extra-coil volume, determination using stationary phase retentions at differing flow rates, 1417–1430

\mathbf{K}

Kava lactones, isolation and purification by high performance centrifugal partition chromatography, 3069–3074

Kielcorins, quantitative analysis in biomimetic synthesis by HPLC with UV detection, 29–41

L

Lamiaceae family plants, HPLC determination of phenolic acids in, 443–453

Lanatosides, HPLC quantitative determination in the hybrid Digitalis ambigua × Digitalis lanata leaves, 2013–2021

LC-MS/MS. See Liquid chromatography-mass spectrometry/ mass spectrometry

Ligand exchange, for determination of mercury(II) ion, 2797–2808

Linear solvation energy relationships, for evaluation of octadecene–polybutadiene-coated zirconia stationary phase, 723–736

Lipophilicity, TLC determination for barbiturates, 3277–3287 for bile acids, 2741–2750

Liquid chromatography/ atmospheric pressure chemical ionization—ion trap mass spectrometry, for analysis of urushiols, 17–28

Liquid chromatography/ atmospheric pressure chemical ionization/mass spectrometry, of stability of ¹³C-urea/PEG capsules, 1275–1286

Liquid chromatography/ electrospray-mass spectrometry, for determination of major curcuminoids in foods, 53-62

Liquid chromatography/mass spectrometry

application of a polymeric SPE for analysis of sulfonamides in milk by, 1149–1159

for determination of flunixin and tiamulin hydrogen fumarate in meat and toltrazuril and the metabolite toltrazurilsufon in meat and eggs, 791–801

open access, critical considerations for high reliability, 2839–2859

for routine proteome analyses, 3331–3342


Liquid chromatography–mass spectrometry/mass spectrometry

- (LC-MS/MS), for determination of carbamazepine, pindolol, and theophylline in human serum, 1937–1957
- Liquid chromatography–nuclear magnetic resonance (book review), 835–837
- Liquorice tablets, HPCE quantitative determination of glycyrrhizic acid, glycyrrhetinic acid, morphine, and sodium benzoate in, 43–51
- Lomefloxacin, determination in seminal plasma by HPLC with SPE, 2053–2063
- Lutein, CCC separation from a crude extract of marigold flower petals, 1659–1669

M

- Magnesium (II), HPCPC separation with organophosphorus compounds, 629–640
- Malic acid, influence on the mobility of metal ions, 1969–1976
- MALLS. See Multiangle laser light scattering
- Maltodextrin, capillary electrophoresis of molecular association with glutenins, 2465–2479
- Marigold flower petals, CCC separation of lutein from a crude extract of, 1659–1669
- Mass spectrometry
 - determination of radiolysis products in zirconium salt of di-(2-ethylhexyl) phosphoric acid by HPLC with, 2593–2604

- a small coil-volume CCC instrument for direct interfacing with, 1345–1354
- Matrix effect, correction in the determination of benzoylphenylurea insecticides in vegetables, 297–316
- Medium pressure solid–liquid extraction, compared with rotation planar extraction of *Ficus* leaves, 3289–3305
- MEKC. See Micellar electrokinetic capillary chromatography
- Mercury(II), selective determination by solvent extraction with N-(dithiocarboxy)sarcosine, diammonium salt, followed by ligand exchange and RP-HPLC with photometric detection, 2797–2808
- Metabolic profiling, differential, by HPLC with photodiode array and mass spectrometry of wild type and transgenic tobacco plants constitutively producing salicylic acid, 369–383
- Metal ions, influence of malic acid, phosphate ion, and urea on the mobility of, 1969–1976
- Metformin, micellar liquid chromatographic simultaneous determination in its multicomponent dosage forms with glipizide and gliclazide, 1117–1133
- Methylxanthines, simultaneous determination in human plasma by capillary electrophoresis, 1913–1925





- Mevinolinic acid, preparation from Monascus purpurces using HSCCC, 3085–3092
- Mexiletine hydrochloride, modified RP-HPLC analysis of, 1287–1296
- Micellar electrokinetic capillary chromatography (MEKC)
 - for determination of biotin in pharmaceutical preparations, 195–205
 - for determination of hydrocortisone and associated compounds in pharmaceutical preparations, 1011–1025
 - SPE for determination of dimethoate in environmental water and soil samples by, 545–557
- Micellar liquid chromatography, for simultaneous determination of metformin in its multicomponent dosage forms with glipizide and gliclazide, 1117–1133
- Micro-channel thermal field-flow fractionation, high-speed analysis of colloidal particles by, 849–869
- Microemulsion electrokinetic chromatography, for optimized separation of isoquinoline alkaloids in *Thalictrum* herbal medicine, 1719–1730
- Microsomal samples, porcine, determination of acetaminophen and phenacetin in, 925–935
- Microwave-assisted extraction, of polychlorinated biphenyls and polychlorinated dibenzo-p-

dioxins from fly ash and sea sediments, 803–818

Milk

- application of a polymeric SPE for liquid chromatography/mass spectrometric analysis of sulfonamides in, 1149–1159
- powdered, monitoring of the addition of rennet whey to, 99–107
- Mobile phases, automatic selection of, 1255–1266
- Modern extraction techniques, comparison for analysis of soil contaminated with fuel and crude oil spills, 247–259
- Mometasone furoate, TLC densitometric determination in topical preparations, 109–117
- Monascus purpurces, HSCCC preparation of mevinolinic acid from, 3085–3092
- Monosulfides, investigation with complexation TLC, 2651–2661
- Monoterpenes, evaluation of cyclodextrins as chiral selectors in separation by capillary liquid chromatography and capillary electrophoresis, 505–516
- Morphine, HPCE quantitative determination in compound liquorice tablets, 43–51
- Moving bed system, eight column, continuous separation of 1-1'-bi-2-naphthol enantiomers by, 1853–1875
- Multiangle laser light scattering (MALLS), combined with flow field-flow fractionation for characterization of




- polymeric wheat proteins, 2771–2781
- Multimodal elution, effects on enantioselectivity using columns based on polysaccharide, 2083–2101
- Multiple linear regression, for prediction of HPLC retention time, 2987–3002

N

- Naproxen sodium, flow injection analysis using UV detection determination in pharmaceutical formulations, 401–408
- Nateglinide, reversed-phase liquid chromatographic determination of the *L*-enantiomer in a bulk drug substance, 1839–1845
- National certified reference materials, of active compounds, preparation from natural products by CCC, 1565–1577
- Natural products, chromatographic models as tools for scale-up of isolation by semipreparative HPLC, 177–193
- Nonionic surfactants, TLC study of binding to the corn protein zein, 2751–2761
- Non-segmented sorbent bed, for operating segmentation for single and multi-channel OPLC separation, 2611–2627
- Notoginseng, HSCCC coupled with ELSD for separation of dammarane-saponins from, 1579–1591

O

- Ochratoxin A, HPLC determination in cocoa powder, 585–598 in wine samples, 119–133
- Octadecene–polybutadiene-coated zirconia stationary phase, evaluation based on linear solvation energy relationships, 723–736
- Octanol-water partition coefficients, RP-HPLC estimation for polycyclic aromatic hydrocarbons, 135–146
- Olefin hydrosilation, on a hydride intermediate for adamantyl modified silica, 1169–1195
- Oleuropein, simultaneous determination with tyrosol in plasma by HPLC with UV detection, 599–616
- Oligodeoxynucleotide—doxorubicin conjugate, RP-HPLC study of stability in vitro and pharmacokinetics in vivo, 3105–3115
- On-line matrix elimination, for analysis of *R* and *S*-1-phenyl-1-butanol in biphasic *Saccharomyces cerevisiae* mediated culture, 3249–3264
- Open access liquid chromatography/mass spectrometry, critical considerations for high reliability, 2839–2859
- Open-tubular capillary column, ultrashort, with modified silica-gel thin layer for capillary electrochromatography, 697–707
- Operating conditions, on scale-up, effect on resolution in CCC, 1475–1491





- OPLC. See Overpressurized layer chromatography
- Organic acids
 - HPLC determination in traditional balsamic vinegar, 2177–2187
 - low molecular weight, HPLC determination in honey, 1231–1253
- Organic extractables, from packaging materials, 2449–2464
- Organic modifiers, influence on the separation of carboxylic acids using co-electroosmotic flow capillary electrophoresis, 455–468
- Organic phase
 - poly(4-vinylpyridine) as for RP-HPLC, unique selectivity for polycyclic aromatic hydrocarbons, 2491–2503
 - retention in CCC, 1537-1550
- Organic polymer additives, chromatographic methods used in the identification of, 2417–2447
- Organophosphonate derivatives, enantioseparation on amylose *tris*(3,5-dimethylphenylcarbamate) chiral stationary phase by HPLC, 3075–3084
- Organophosphorus compounds, HPCPC separation of calcium (II), magnesium (II), strontium (II), and barium (II) with, 629–640
- Oroxylum indicum seeds, CCC separation and identification of flavonoids in an extract from, 1623–1636

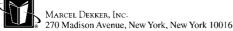
- Ovarian cancer cell lines, surfaceenhanced laser desorption ionization time-of-flight mass spectrometry profiling of secreted proteins from, 2315–2328
- Overpressurized layer chromatography (OPLC) separation, single and multi-channel, on non-segmented sorbent bed using flowing eluent wall for operating segmentation, 2611–2627

P

- Packaging materials, organic extractables from, 2449–2464
- Peptide mass modification, integration with chromatography for quantitative proteomics, 2285–2301


Peptides

- chromatographic fractionation techniques in the characterization of, 2195–2224
- effect of experimental parameters on the HPLC separation of, 2255–2283
- Perillyl alcohol enantiomers, high performance frontal analysis of protein binding for, 2861–2871
- Pesticides, chiral and related intermediates, direct separation on polysaccharide-based chiral stationary phases, 2873–2880
- pH, TLC study of effect on the binding of ring-substituted phenol derivatives to the corn protein zein, 2303–2313



- Pharmaceutical process impurity, selective removal using a reactive resin, 1959–1968
- Phase system properties, on scale-up, effect on resolution in CCC, 1475–1491
- Phase systems, characterization in CCC, 1551–1564
- Phenacetin, determination in porcine microsomal samples, 925–935
- Phenol derivatives, ring substituted, TLC study of the effects of pH and salts on binding to the corn protein zein, 2303–2313
- Phenolic acids, HPLC determination in *Lamiaceae* family plants, 443–453
- Phenolic compounds
 - chromatographic separation from rapeseed by a Sephadex LH-20 column with ethanol as the mobile phase, 2157–2165
 - computational chemical simulation of chromatographic retention of, 2031–2039
- Phenols, positional isomeric monoand di-substituted, RP-HPLC separation and determination on an R,S-hydroxypropyl ether β -cyclodextrin column, 1-15
- Phenyl isothiocyanated amino acids, HPLC enantiomeric resolution on teicoplanin-bonded phase using an acetonitrile-based mobile phase, 3475–3495
- Phenylacrylates, QSPR prediction of partition properties for, 2065–2082

- 1-Phenyl-1-butanol, *R* and *S*-, column switching technique, assisted on-line matrix elimination, and chiral analysis in biphasic *Saccharomyces cerevisiae* mediated culture, 3249–3264
- Phenylcarbamic acid derivatives, HPLC enantioseparation using π-complex stationary phase in HPLC, 2331–2350
- Phosphate ion, influence on the mobility of metal ions, 1969–1976
- Phospholipids, separation with TC-CCC, 1135–1147
- Photodiode array detection for analysis of safflower yellow in food, 1207–1217
 - HPLC with for simultaneous analysis of candesartan cilexetil and hydrochlorothiazide in human plasma and dosage forms, 2581–2591
- Photometric detection
 - determination of mercury(II) ion by RP-HPLC with, 2797–2808
 - for selective determination of tin (II) ion in water, 3129– 3139
- Phthalazine derivatives, identification by HPTLC-FTIR, 2687–2696
- o-Phthaldialdehyde-mercaptoethanol derivatization, validation of HPLC analysis of aspartate and glutamate neurotransmitters following, 1797–1808





- Phytochelatins, HPLC quantitation in plant tissue extracts, 3463–3473
- Phytoecdysteroids, TLC of, 2629–2649
- Pindolol, LC-MS/MS determination in human serum, 1937–1957
- Piperacillin sodium, HPLC simultaneous determination with sulbactam sodium, 665–676

Piperazine

- determination in pharmaceutical drug substances using hydrophilic interaction chromatography and ELSD, 3093–3104
- diastereomer, RP-HPLC separation of HIV protease inhibitor from, 3343–3355
- Plutonium, determination in soil by ICP-MS after CCC preseparation, 1593–1607
- Polyamines, capillary electrophoresis with universal indirect chemiluminescence detection using cobalt (II) as a probe ion, 355–367
- Polychlorinated biphenyls and polychlorinated dibenzo-*p*-dioxins, microwave-assisted extraction from fly ash and sea sediments, 803–818
- Polycyclic aromatic hydrocarbons RP-HPLC estimation of octanolwater partition coefficients for, 135–146
 - unique selectivity of poly(4-vinylpyridine) as an organic phase for RP-HPLC for, 2491–2503

- Poly(ethyleneimine) spherical particles, cross-linked, for removal of DNA from a protein solution, 231–246
- Poly(glycidyl methacrylate-co-ethylenedimethacrylate) particles, monodisperse, for preparation of strong cation exchange packings, 963–976

Polysaccharides

- direct separation of chiral pesticides and related intermediates on chiral stationary phases based on, 2873–2880
- multimodal elution effects on enantioselectivity using columns based on, 2083–2101
- purification from *Achyranthes bidentata* by CCC with an aqueous two-phase system using a cross-axis coil planet centrifuge,
 1895–1903
- Polystyrene latex particles, retention behavior on different channel walls in flow field-flow fractionation, 3003–3035
- Poly(4-vinylpyridine), as an organic phase for RP-HPLC, unique selectivity for polycyclic aromatic hydrocarbons, 2491–2503
- Polyvinylpyridines, salt effect on separation by thermal fieldflow fractionation, 165–175
- Porous graphitic carbon column, for HPLC determination of haloperidol and its degradation products in pharmaceuticals, 261–271



Preparative chiral chromatography, of *trans*-stilbene oxide using cellulose *tris*(phenylcarbamate) (Chiralcel[®] OC) stationary phase, 3235–3248

Preparative chiral separations, development using an intelligent chiral resolution system, 529–543

Proinsulin, recombinant human, renaturation with simultaneous purification from *E. coli* with high performance hydrophobic interaction chromatography, 683–695

Propolis extract, HPLC analysis of, 2399–2409

Propyl gallate, quantitation in an active pharmaceutical ingredient using high-low chromatography, 1743–1753

Propylene glycol, HPLC with tandem mass spectrometry and benzoyl chloride derivatization for determination of, 3413–3431

Protein binding, high performance frontal analysis for perillyl alcohol enantiomers, 2861–2871

Proteins

techniques in the characterization of, 2195–2224 collagen-like, roles within the proteome, 2225–2254 effect of experimental parameters on the HPLC separation of, 2255–2283

chromatographic fractionation

secreted, profiling from human ovarian cancer cell lines by surface-enhanced laser desorption ionization time-of-flight mass spectrometry, 2315–2328

Proteome

roles of collagen and collagen-like proteins in, 2225–2254

routine analyses by liquid chromatography/mass spectrometry, 3331–3342

Proteomics

(book review), 839–841 quantitative, integration of chromatography and peptide mass modification for, 2285–2301

Przewaquinone A, high purity, separation by HSCCC, 1267–1274

Psoralen derivatives, determination of the association constants with modified β -cyclodextrin, 871-882

Purine derivatives, simultaneous measurement with creatinine in ruminant's urine using ion-pair HPLC, 2961–2968

N-(1-Pyrenyl)maleimide, HPLC analysis of bucillamine in human blood by derivatization with, 3265–3275

Q

QSPR, for prediction of partition properties for phenylacrylates, 2065–2082 Copyright © 2003 by Marcel Dekker, Inc. All rights reserved




R

- Ractopamine stereoisomers, capillary electrophoretic separation and quantitation using cyclodextrins as chiral additives, 1677-1693
- Radiolysis products, determination in zirconium salt of di-(2ethylhexyl) phosphoric acid by HPLC/mass spectrometry, 2593-2604
- Rapeseed, chromatographic separation of phenolic compounds by a Sephadex LH-20 column with ethanol as the mobile phase, 2157-2165
- Rate constants, separate determination in a chromatographic column and eluent using empirical peak shape equations, 285-296
- Reactive resin, for selective removal of pharmaceutical process impurity, 1959-1968
- Relative retention times, of molecular species of acylglycerols, phosphatidylcholines, and phosphatidylethanolamines containing ricinoleate in RP-HPLC, 1051-1058
- Renaturation, with simultaneous purification of recombinant human proinsulin from E. coli with high performance hydrophobic interaction chromatography, 683-695

Retention behavior

- of herbicides in micro-HPLC with temperature changes, 3357-3369
- of polystyrene latex particles and gold colloids on different channel walls in flow fieldflow fractionation. 3003-3035
- thermodynamic approaches in liquid chromatography, 2809-2838
- Retinoic acid, simultaneous determination with retinol and retinyl palmitate in ram plasma, 559-572
- Reversed-phase high performance liquid chromatography (RP-HPLC)
 - for analysis of endosulfan and its major metabolites, 1069-1082
 - for analysis of mexiletine hydrochloride, 1287-1296
 - application of alkylamide phase to the separation of inorganic anions by, 1197-1206
 - of aristolochic acid and aristolactam analogues in traditional Chinese medicine, 3057-3067
 - with CoulArray multi-electrode chemical detector system, for catecholamine quantification, 3433-3451
 - for determination of caseinomacropeptide and monitoring of the addition of rennet whey to powdered milk, 99-107



for determination of valacyclovir in tablets and human serum, 1755–1767

for drug dissolution studies and determination of deflazacort in pharmaceutical formulations and human serum, 2141–2156

for estimation of amiodarone hydrochloride, 1315–1326

for estimation of bile salts in complex tanning brines, 1041–1050

for estimation of octanol-water partition coefficients for polycyclic aromatic hydrocarbons, 135–146

ion pair, for determination of aromatic amine isomers, 85–98

optimization for drug control analysis, 3401–3412

with photometric detection determination of mercury(II) ion by, 2797–2808

for selective determination of tin (II) ion in water, 3129–3139

poly(4-vinylpyridine) as an organic phase for, unique selectivity for polycyclic aromatic hydrocarbons, 2491–2503

relative retention times of molecular species of acylglycerols, phosphatidylcholines, and phosphatidylethanolamines containing ricinoleate in, 1051–1058

for separation and determination of positional isomeric mono- and di-substituted anilines and phenols on an R,S-hydroxypropyl ether β -cyclodextrin column, 1–15 for separation of HIV protease inhibitor from its piperazine diastereomer, 3343–3355

for speciation of thulium porphyrin complexes, 911–923

for study of the stability of oligodeoxynucleotide doxorubicin conjugate in vitro and pharmacokinetics in vivo, 3105–3115

with UV detection, for determination of fat soluble vitamins, 641–663

Reversed-phase liquid chromatography

chiral, determination of the *L*-enantiomer of nateglinide in a bulk drug substance by, 1839–1845

thermodynamics during the biopolymer retention process in, 3199–3215

Ricinoleate, relative retention times of molecular species of acylglycerols, phosphatidylcholines, and phosphatidylethanolamines containing in RP-HPLC, 1051–1058 Copyright © 2003 by Marcel Dekker, Inc. All rights reserved



- Robotic sample preparation, for HPLC determination of the major component of ivermectin in human plasma, 895-910
- Rosiglitazone, rapid HPTLC determination in pharmaceutical formulations, 3307-3314
- Rotation planar extraction, compared with medium pressure solid-liquid extraction of Ficus leaves, 3289-3305
- RP-HPLC. See Reversed-phase high performance liquid chromatography

Rutin


optimization of ASE conditions for HPLC determination in Sambucus nigra L., 2381-2397

supercritical fluid extraction from Hyperici herba, 2517-2533

S

- Saccharomyces cerevisiae, normal phase HPLC quantitative analysis of ceramide III of, 617-627
- Saccharomyces cerevisiae mediated culture, biphasic, column switching technique, assisted on-line matrix elimination, and chiral analysis of R- and S-1-phenyl-1-butanol in, 3249-3264
- Safflower yellow, analysis in food by liquid chromatography with photodiode array and electrospray mass spectrometric detection, 1207-1217


- Salicylidenamino-2-thiophenol, selective determination of tin (II) ion in water by solvent extraction with, 3129-3139
- Salt effect, on separation of polyvinylpyridines by thermal field-flow fractionation, 165-175
- Salts, TLC study of effect on the binding of ring-substituted phenol derivatives to the corn protein zein, 2303-2313
- Sambucus nigra L., optimization of ASE conditions for HPLC determination of rutin and isoquercitrin in, 2381-2397
- Scutellarin, determination in Scutellaria barbata extract by liquid chromatography with electrochemical detection, 2133-2140
- Sea sediments, microwave-assisted extraction of polychlorinated biphenyls and polychlorinated dibenzo-p-dioxins from, 803-818
- SEC. See Size exclusion chromatography
- Separation factor, UNIFAC estimation for analogues in CCC, 1431-1447
- Sephadex LH-20, for chromatographic separation of phenolic compounds from rapeseed with ethanol as the mobile phase, 2157-2165
- Sibutramine hydrochloride, RP-HPLC determination in the presence of its oxidatively induced degradation products, 977-986



Silica

- adamantyl modified, via olefin hydrosilation on a hydride intermediate, 1169–1195
- monoliths, preparation conditions for HPLC, 2881–2986
- TLC of 2,3,4-trisubstituted tetrahydroisoquinolinones on, 1255–1266
- Silica gel phases-immobilized-8hydroxyquinoline, for separation and pre-concentration of chromium (III) from water samples, 3045–3056
- Silica-gel thin layer, capillary electrochromatography with ultrashort open-tubular capillary column with, 697–707
- Silver ion HPLC, cyclohexanediol fatty acid diesters as model compounds for mechanistic studies in, 1905–1912
- Single molecule detection (book review), 837–839
- Size exclusion chromatography (SEC), HPLC-electrospray mass spectrometry with for determination of acrylamide in fried foods, 1877–1884
- Slalom chromatography, of viscosity-temperature dependence on DNA stretching, 883–893
- Sodium benzoate, HPCE quantitative determination in compound liquorice tablets, 43–51

- Soil, contaminated with fuel and crude oil spills, comparison of modern extraction techniques for analysis of, 247–259
- Soil environmental samples
 - HPLC determination of diazinon and fenitrothion in, 483–497
 - SPE for the determination of dimethoate by MEKC, 545–557
- Solid-phase extraction (SPE) for the determination of dimethoate in environmental water and soil samples by MEKC, 545–557
 - determination of lomefloxacin in seminal plasma by HPLC with, 2053–2063
 - of fluoroquinolone derivatives from a biological matrix for biodetermination by liquid chromatography, 1731–1741
 - polymeric, for the analysis of sulfonamides in milk by liquid chromatography/ mass spectrometry, 1149–1159
- for triazines, 781–790 Solids, retention in rotating coiled
- columns, 1649-1657
- Solvent extraction
 - with *N*-(dithiocarboxy)sarcosine for selective determination of mercury(II), 2797–2808
 - with salicylidenamino-2-thiophenol for selective determination of tin (II) ion in water, 3129–3139





Solvent systems

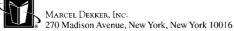
Solvent systems
aqueous two phase, selection in
CCC, 1509–1520
property calculation and predic-
tion for selection in CCC, 1397–1415
Solvents, for CCC, 1493–1508
Soybean isoflavones, CCC
separation by different types
of coil planet centrifuges with
two-phase solvent systems,
3497–3509
SPE. See Solid-phase extraction
Spiral disk assembly, for HSCCC,
1355–1372
Stability
of chloramphenicol residues in
food samples during
storage, 2535–2549
of solutions containing
hydromorphone, ketorolac
haloperidol, midazolam,
famotidine, metoclo-
pramide, dimenhydrinate,
and scopolamine, HPLC
with diode array
detection for study of,
2909–2929
of ¹³ C-urea/PEG capsules,
liquid chromatography/
atmospheric pressure chemical ionization/mass
spectrometry of,
1275–1286
Stationary phases
amino, for study of the vanco-
mycin dimerization
dependence on solute
enantioselectivity,
1027–1039
cellulose tris(phenylcarbamate)
(Chiralcel [®] OC), for

```
preparative chiral chroma-
      tography of trans-stilbene
      oxide, 3235-3248
chiral
   amylose tris(3,5-dimethyl-
         phenylcarbamate), for
         HPLC enantiosepara-
         tion of organophos-
         phonate derivatives,
         3075-3084
   based on (+)-(18-crown-6)-
         2,3,11,12-tetracar-
         boxylic acid, effect of
         the tethering groups on
         the liquid chromato-
         graphic resolution of
         \beta-amino acids,
         1083-1094
   cellulose tris-(3,5-dimethyl-
         phenylcarbamate), for
         HPLC enantio-
         separation of chiral
         tetrahedral heterometal
         clusters, 2505-2516
on 4-chloro-3,5-dinitrobenzoic
      acid amides of \alpha,\beta-ami-
      noalcohols and α-arylethyl-
      amines for enantiomer
      separation and molecular
      recognition, 63-83
   diamide type, for chiral
         resolution by normal
         and reversed-phase
         HPLC, 2103-2117
   polysaccharide based, for
         preparation and direct
         separation of chiral
```

pesticides and related intermediates, 2873–2880

separation of trans-2-amino-

crown ether, enantiomeric



octadecene–polybutadienecoated zirconia, evaluation based on linear solvation energy relationships, 723–736

π-complex, use in HPLC for enantioseparation of derivatives of phenylcarbamic acid, 2331–2350

retention in CCC, 1373–1396 retentions at differing flow rates for determination of J-type centrifuge extra-coil volume, 1417–1430

Stibonic acids, analysis by ion exchange chromatography with ESI-MS/photodiode array detection, 2041–2051

trans-Stilbene oxide, preparative chiral chromatography using cellulose tris(phenylcarbamate) (Chiralcel[®] OC) stationary phase, 3235–3248

Strontium (II), HPCPC separation with organophosphorus compounds, 629–640

Subproteomics, in analytical chemistry, chromatographic fractionation techniques in the characterization of proteins and peptides, 2195–2224

Sucralose[®] sweetener, HPTLC quantification of, 2729–2739

Sucrose, effect as a co-enhancer association agent, 871–882

Sulbactam pivoxil, simultaneous determination with amoxicillin in a combination formulation, 1927–1936

Sulbactam sodium, HPLC simultaneous determination with piperacillin sodium, 665–676 Sulfathiazole, HPLC determination in French honeys, 953–961

Sulfonamides

application of a polymeric SPE for analysis in milk by liquid chromatography/ mass spectrometry, 1149–1159

toxic/harmful solvents-free technique for HPLC determination in meat, 2931–2939

Supercritical fluid chromatography, for purification of HTOS libraries, 333–354

Supercritical fluid extraction, of quercetin and rutin from *Hyperici* herba, 2517–2533

Surface-enhanced laser desorption ionization time-of-flight mass spectrometry, for profiling of secreted proteins from human ovarian cancer cell lines, 2315–2328

Swertia przewalskii pissjauk extract, capillary electrophoretic analysis of pharmacologically active xanthone compounds from, 1219–1229

T

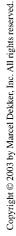
Tamsulosin, automated HPLC of dissolution from pharmaceutical dosage forms, 1109–1116

Tandem mass spectrometry, determination of propylene glycol by HPLC with, 3413–3431



- Tanning brines, complex, RP-HPLC estimation of bile salts in, 1041–1050
- TC-CCC. See Toroidal-coil countercurrent chromatography
- Teicoplanin-bonded phase, for HPLC enantiomeric resolution of phenyl isothiocyanated amino acids using an acetonitrile-based mobile phase, 3475–3495
- Tetrahydroisoquinolinones, 2,3,4-trisubstituted, TLC on silica of, 1255–1266
- Thalictrum herbal medicine, microemulsion electrokinetic chromatography for optimized separation of isoquinoline alkaloids in, 1719–1730
- Theophylline, LC–MS/MS determination in human serum, 1937–1957
- Thermal field-flow fractionation micro-channel, high-speed analysis of colloidal particles by, 849–869
 - salt effect on separation of polyvinylpyridines by, 165–175
- Thermodynamics
 - during the biopolymer retention process in reversed-phase liquid chromatography, 3199–3215
 - of intermolecular interaction and retention behavior in liquid chromatography, 2809–2838
- 1-(2-Thienylethyl)-4-imidazoline-2thione, HPLC test for impurities in, 573–583

- Thin-layer chromatography (TLC) for analysis of corrinoid compounds in fish sauce, 2703–2707
 - for analysis of free pool amino acids in cercariae, rediae, encysted metacercariae, and excysted metacercarie of *Echinostoma caproni*, 2697–2702
 - of the binding of nonionic surfactants to the corn protein zein, 2751–2761
 - complexation, for investigation of monosulfides, 2651–2661
 - densitometry, for determination of mometasone furoate in topical preparations, 109–117
 - for determination of lipophilicity of barbiturates, 3277–3287 of bile acids, 2741–2750
 - for investigation of a homologous series of fatty acids, 2663–2671
 - of phytoecdysteroids, 2629–2649
 - separation of bile acids by, 1095–1108
 - for separation of fluoroquinolones, 2673–2685
 - on silica of 2,3,4-trisubstituted tetrahydroisoquinolinones, 1255–1266
 - for simultaneous analysis of carotenoid colorings in foods, 819–832
 - for study of effects of pH and salts on the binding of ring-substituted phenol



- Thulium porphyrin complexes, RP-HPLC speciation of, 911–923
- Tiamulin hydrogen fumarate, determination in meat using liquid chromatography/mass spectrometry, 791–801
- Tin (II) ion, selective determination in water by solvent extraction with salicylidenamino-2thiophenol followed by RP-HPLC with photometric detection, 3129–3139
- TLC. See Thin-layer chromatography
- Tobacco plants, constitutively producing salicylic acid, differential metabolic profiling by HPLC with photodiode array and mass spectrometry of 369–383
- Toltrazuril and metabolite toltrazurilsulfon, determination in meat and eggs using liquid chromatography/mass spectrometry, 791–801
- Topical preparations, TLC densitometric determination of mometasone furoate in, 109–117
- Toroidal-coil countercurrent chromatography (TC-CCC) for analysis of acidic herbicides in water, 1637–1648 for separation of phospholipids and glycolipids, 1135–1147
- Total lipid extract, of bovine brain, dual parallel liquid chroma-

- tography/dual mass spectrometry of, 3147–3181
- Toxic/harmful solvents-free technique, for HPLC determination of sulfonamides in meat, 2931–2939
- Traditional Chinese medicine guanxin II, HPLC simultaneo us separation and determination of bioactive components in, 469–482
 - RP-HPLC resolution and quantitative determination of aristolochic acid and aristolactam analogues in, 3057–3067
- Triazines, SPE of, 781–790
 Trifluoroacylated hydrazino
 pharmaceutical intermediate,
 controlling the structure for
 improved HPLC and gas
 chromatography analyses,
- Tyrosol, simultaneous determination with oleuropein in plasma by HPLC with UV detection, 599-616

3371-3386

U

- Ultraviolet (UV) detection determination of venlafaxine and O-desmethylvenlafaxine in human plasma by HPLC with, 1297–1313
 - indirect, new electrolyte composition for determination of anions by capillary electrophoresis with, 709–722

Copyright $\ensuremath{\text{@}}\xspace 2003$ by Marcel Dekker, Inc. All rights reserved

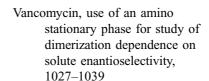


- [Ultraviolet (UV) detection] quantitative analysis of kielcorins in biomimetic synthesis by HPLC with, 29–41
 - RP-HPLC with for determination of fat soluble vitamins, 641–663
 - simultaneous determination of tyrosol and oleuropein in plasma by HPLC with, 599-616
 - use in flow injection analysis for determination of naproxen sodium in pharmaceutical formulations, 401–408
- UNIFAC, for estimation of separation factor for analogues in CCC, 1431–1447
- Universal indirect chemiluminescence detection, using cobalt (II) as a probe ion for capillary electrophoresis of polyamines, 355–367
- Urea, influence on the mobility of metal ions, 1969–1976
- ¹³C-Urea/PEG capsules, liquid chromatography/atmospheric pressure chemical ionization/mass spectrometry of stability of, 1275–1286
- Urushiols, analysis by liquid chromatography/atmospheric pressure chemical ionization ion trap mass spectrometry, 17–28

UV. See Ultraviolet

V

Valacyclovir, RP-HPLC determination in tablets and human serum, 1755–1767



- Vegetables, correction of the matrix effect in the determination of benzoylphenylurea insecticides in, 297–316
- Venlafaxine and O-desmethylvenlafaxine, HPLC with UV detection for determination in human plasma, 1297–1313
- Videodensitometry, of fluorescence quenched zones of famotidine, 2719–2727
- Viscometry, characterization of hyperbranched aliphatic polyesters and their trimethylsilylated derivatives by GPC with, 207–230
- Viscosity behavior, abnormal SEC and rheology study in dilute oligomer solutions (erratum), 157–158
- Viscosity-temperature dependence, on DNA stretching, 883–893
- Vitamin B₆, capillary zone electrophoresis techniques combined with indirect UV, direct UV, and mass spectrometric detection for determination in infusion solutions, 2783–2795

Vitamins

fat soluble, determination by RP-HPLC with UV detection, 641–663

water soluble, on-line detection for HPLC analysis in multivitamin tablets, 1769–1786



Water environmental samples HPLC determination of diazinon and fenitrothion in, 483–497

SPE for the determination of dimethoate by MEKC, 545–557

Wheat proteins, polymeric, characterization by flow field-flow fractionation/MALLS, 2771–2781

Wieland–Miescher ketone and derivatives, chiral HPLC for resolution of, 409–424

Wine samples, HPLC determination of ochratoxin A in, 119–133

 \mathbf{X}

Xanthone compounds, from *Swertia* przewalskii pissjauk extract, capillary electrophoretic analysis of, 1219–1229

Xanthones, comparison of capillary electrophoresis modes and HPLC for the separation of, 993–1003

\mathbf{Z}

Zirconium salt of di-(2-ethylhexyl) phosphoric acid, HPLC/mass spectrometry determination of radiolysis products in, 2593–2604

Zwitterionic cephalosporins, effect of ion pairing agents in the retention profile of, 937–952